AQA Chemistry **GCSE** Student calculation sheet

C7.4

Name.....

Class

Date.....

Calculating energy changes using bond energies

Specification references

- C5.1.3 The energy change of reactions (B)
- MS 3a, 3c

Aims

This worksheet gives you practice at calculating the theoretical energy change for a reaction using the bond energies for the bonds that are broken and made.

Learning outcomes

After completing this worksheet, you should be able to:

- calculate the energy needed to break the reactants' bonds and the energy released when the product bonds are made
- calculate the energy change for a reaction, including the correct unit
- explain in terms of bond energies how a reaction is either exothermic or endothermic.

Setting the scene

During a chemical reaction, bonds are broken and bonds are formed.

Energy must be supplied to break bonds in reactants (**bond breaking** is an **endothermic** process). Energy is transferred to the surroundings when bonds in products are formed (**bond making** is an **exothermic** process). The difference between the sum of the energy needed to break bonds in reactants and the sum of the energy released when bonds in products are formed is the overall energy change for a reaction. This can be shown in an equation by:

overall energy change = total energy needed – total energy transferred to to break bonds the surroundings when bonds are formed

If the overall process is **endothermic**, the energy released when new bonds are formed is less than the energy absorbed when bonds are broken. The **overall energy change is positive**.

If the overall process is **exothermic**, the energy released when new bonds are formed is greater than the energy absorbed when bonds are broken. The **overall energy change is negative**.

[©] Oxford University Press 2016 www.oxfordsecondary.co.uk/acknowledgements

AQA Chemistry
GCSE Student calculation sheetC7.4NameClassDate

The energy needed to break a bond between two atoms is called the **bond energy** for that bond. The amount of energy released when that bond is formed is the same. Bond energies are measured in units of **kilojoules per mole (kJ/mol)**. You do not need to learn the actual values of different bond energies. They will always be provided in a question.

Worked example

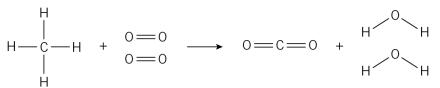
Use the bond energies provided in the table to calculate the energy change for the complete combustion of methane:

Bond	Bond energy in kJ/mol	
C—H	413	
O=O	498	
C=O	804	
H–O	464	

$CH_4+2O_2 \rightarrow CO_2+2H_2O$

Step 1

First, draw out the molecules involved in the equation. Show all the bonds and include the correct numbers of each molecule from the balanced symbol equation.

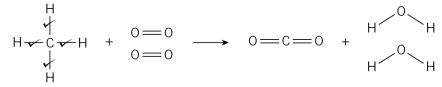


Step 2

Next, draw tables to show the type and number of bonds broken to turn the reactants into individual atoms, and the type and number of bonds made to form the products.

Bond broken	Number	Bond made	Number
C—H	4	C=O	2
0=0	2	H—O	4

Tip – to make sure you don't miss any bonds, it is good practice to tick off the bonds as you make or break them, as shown below:



AQA Chemistry **GCSE** Student calculation sheet

C7.4

Name.....

Class

Date.....

Step 3

Add up the energy required to break the bonds, and the energy released when the bonds are made, using the values from your tables.

Bond broken	Number	Energy needed in kJ/mol	Bond made	Number	En
C—H	4	4 × 413	C=O	2	
0=0	2	2 × 498	H–O	4	

nergy released in kJ/mol 2×804 4×464

Step 4

Calculate the total energy needed to break the bonds in the reactants and the total energy released when the products are formed.

Bond broken	Number	Energy needed in kJ/mol	Bond made	Number	Energy released in kJ/mol
C—H	4	4 × 413	C=O	2	2 × 804
0=0	2	2 × 498	H—O	4	4 × 464
		(4 × 413) + (2 × 498) = 2648	Total energ	y released	(2 × 804) + (4 × 464) = 3464

Step 5

Calculate the overall energy change for the reaction using the equation:

overall energy change = total energy needed to - total energy released when bonds are formed break bonds

overall energy change = 2648 - 3464

= -816 kJ/mol

The overall energy change is negative so the reaction is exothermic. This fits with what we know in practice, as the combustion of any fuel is an exothermic process.

Questions

Calculate the overall energy change for each of the following reactions, given 1 the total energy needed to break the bonds in the reactants and the total energy released when the bonds in the products are formed.

State if each reaction is an endothermic or an exothermic process.

а $C_2H_4 + H_2O \rightarrow CH_3CH_2OH$

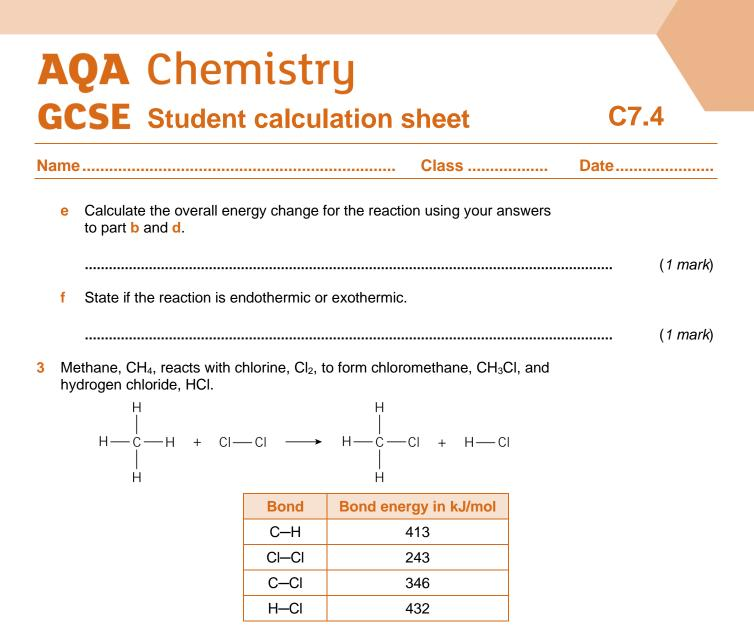
> Total energy needed to break the bonds in the reactants = 3192 kJ/mol Total energy released when the bonds in the products are made = 3234 kJ/mol

(2 marks)

© Oxford University Press 2016 www.oxfordsecondary.co.uk/acknowledgements

A	QA Chen	nistr	Υ μ		
	CSE Student				C7.4
Name	9		Class	Dat	e
b	Total energy released w	nen the bond	nds in the reactants = 732 kJ Is in the products are made =	= 628 kJ/mol	(2 marks)
•	$C_3H_8 + 5O_2 \rightarrow 3CO_2 + 4H_3$				(2 marks)
С			nds in the reactants = 6488 k	J/mol	
	Total energy released w	nen the bond	Is in the products are made	= 8542 kJ/mol	
					(2 marks)
2 Hy	/drogen, H ₂ , reacts with io	dine, I ₂ , to fo	rm HI.		
,	н <u>н</u> н		Н—І		
	н—п -	+ 11	HI		
		Bond	Bond energy in kJ/mol		
		H—H	436	-	
		I—I	148	-	
		H—I	295		
а	I_2 molecule into 2 × H ato	oms and 2 \times			
					(1 mark)
b	Calculate the energy nee	eded to breal	k the bonds in part <mark>a</mark> .		
					(1 mark)
С	State the number and typatoms are converted into		made when $2 \times H$ atoms and cules.	12×1	
					(1 mark)
d	Calculate the energy rele	eased when	the bonds in part <mark>c</mark> are forme	ed.	
					(1 mark)

© Oxford University Press 2016 www.oxfordsecondary.co.uk/acknowledgements



a Complete the tables below to calculate the total energy needed to turn reactants into atoms and the total energy released to form the products for this reaction.

(2 marks)

Bond broken	Number	Energy needed in kJ/mol	Bo
Total ener	gy needed		То

Bond made	Number	Energy released in kJ/mol
Total ener	gy released	

Calculate the overall energy change for the reaction with units.
State if it is an endothermic or an exothermic process.

© Oxford University Press 2016 <u>www.oxfordsecondary.co.uk/acknowledgements</u>

AQA Chemistry **GCSE** Student calculation sheet C7.4 Name..... Class Date..... 4 Use the bond energies given in the table below to calculate the energy change for the complete combustion of **one mole** of ethene. 0 = 0 = 0 $\frac{1}{H} = c = c + 0 = 0 - 0$ 0=C=0 Bond Bond energy in kJ/mol C–H 413 C=C 612 0=0 498 C=O 804 O-H 464 (3 marks) Student follow-up 1 Scientists are developing hydrogen as a fuel. Hydrogen undergoes combustion in the presence of oxygen to form water. Give a balanced symbol equation for the complete combustion of hydrogen. a (2 marks) Use the bond energies given in the table below to calculate the energy b change for the combustion of one mole of hydrogen. Bond Bond energy in kJ/mol H—H 436 498 0=0 464 O-H (2 marks)

© Oxford University Press 2016 <u>www.oxfordsecondary.co.uk/acknowledgements</u>

AQA Chemistry GCSE Student calculation	on sheet	C7.4
Name	Class	Date
c Draw a labelled diagram to show the reaction	on profile for the reaction.	(2 marks)

d State one advantage and one disadvantage of hydrogen as a fuel.

 (2 marks)

Maths skills links

The maths skills in this topic are simple arithmetic. You will need to apply simple arithmetic throughout your course.